

## DL60, DL65, DL80, DL85 & DL80TL







## TECHNICAL SPECIFICATIONS DL60 & DL65

#### **ENGINE**

Radiator
Wide fin radiator

# Model Kubota V2403-CR-TE5B No. of cylinders 4 Max. power 48.5 kW/66 hp Max. torque 198 N·m @ 1600 rpm Displacement 2430 cm³

#### **FLUID CAPACITIES**

DL6o	DL65
68 l	49 l
11	ıl
9.	5 l
6.	5 l
6.	5 l
0.	5 l
6:	3 l
	68 l 9. 6.

#### TRANSMISSION AND AXLES

Туре	
Hydrostatic (HST)	
Travel speed	
30 km/h	
Axles	
14 tons axles with heavy planetary end drive	
Differential lock	
100% electrical differential lock on both axles	
Rrakas	

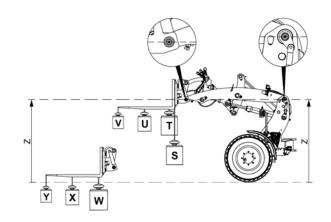
#### **TIPPING LOADS**

	DL6o	DL65
S	2250 kg	3800 kg
Т	2200 kg	2850 kg
U	1685 kg	2200 kg
٧	1375 kg	1575 kg
W	3150 kg	4100 kg
Χ	2275 kg	2650 kg
Υ	1800 kg	1880 kg

#### **HYDRAULIC SYSTEM**

Drum brakes

Туре
Gear pump
Working hydraulic 70 l/min (220 bar)
Driving hydraulic 112 l/min (450 bar)

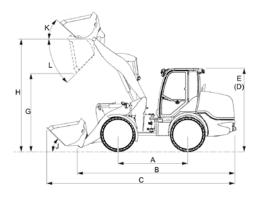


#### **LIFT ARM**

	DL6o	DL65	
Туре	Z-bar P-bar		
Quick hitch type	Hydraulic locking, control by 3 <sup>rd</sup> spool		

#### **PERFORMANCE DATA & DIMENSIONS**

		Unit	DL6o	DL65
	Steering angle	0	40	40
Α	Wheelbase	mm	1830	1830
В	Total length – w/o attachment	mm	3752	3752
С	Length with bucket	mm	4572	4572
D	Max. height with cabin	mm	2325	2325
Е	Max. height with safety roof	mm	2325	2325
G	Max. dumping height	mm	2450	1800
Н	Height at bucket pivot point	mm	3290	2670
J	Rollback angle on the ground	mm	41	41
K	Rollback angle at max. lift height	mm	57	57
L	Max. angle for bucket emptying	mm	43	43
	Width on standard tires	mm	1340	1340
	Turning radius with bucket	mm	3425	3425
	Turning radius over the tires	mm	2970	2970



#### STANDARD AND OPTIONAL EQUIPMENT

#### **Engine & powertrain**

- Air pre-cleaner (centrifugal)
- Wide fin radiator
- HST 30 km/h
- Two drive ranges (Turtle/Hare)
- 100 % electrical differential lock on both axles
- Inching pedal
- Hand throttle
- O Engine preheater (220V)

#### Cab & operator comfort

- ROPS/FOPS safety roof
- Luxury air suspended seat with safety belt, armrest and extended backrest
- Multifunctional joystick
- O ROPS/FOPS safety roof deluxe
- o ROPS/FOPS cabin
- Heating
- $\circ \ {\sf Air \, conditioned}$
- Rear view mirrors

#### Hydraulic

- Gear pump 70 l/min (220 bar)
- AUX double acting function on lift arm on arm
- Electrically switchable tandem pump 50 l/min
- AUX double acting function on lift arm (with memory function) on arm
- O Free hydraulic return on arm
- AUX double acting function on lift arm rear
- AUX double acting function on lift arm (with memory function) – rear
- Free hydraulic return rear

#### Lift arm

- DL6o: Z-bar kinematic
- DL65: P-bar kinematic
- Boom floating
- Boom suspension

#### **Work tools**

- Quick coupler
- Different quick couplers (Euro, SMS, Euro/SMS, etc.)

#### Lights

- Working light on lift arm
- Traffic light
- O Working light front
- O Working light rear
- o Beacon

#### Electricity

- Battery master switch
- 12 V socket 3 pin (on lift arm, in cab, on rear)
- O Back-up alarm (acoustic)





# TECHNICAL SPECIFICATIONS DL80, DL85 & DL80TL

#### **ENGINE**

Model	
Kubota V3307	
No. of cylinders	
4	
Max. power	
55 kW/75 hp	

#### **Max. torque** 265 N·m @ 1500 rpm

Displacement

3330 cm<sup>3</sup>

Radiator

Wide fin radiator

#### TRANSMISSION AND AXLES

Τv	рe
	Pυ

Hydrostatic (HST)

#### Travel speed

20 km/h (35 km/h optional)

#### Axles

16 tons axles with heavy planetary end drive

#### Differential lock

100% electrical differential lock on both axles

#### **Brakes**

Hydraulic multidisc brake SAHR

#### **HYDRAULIC SYSTEM**

#### Type

Gear pump

#### **Working hydraulic**

78 l/min (250 bar)

#### **Driving hydraulic**

145 l/min (450 bar)

#### **LIFT ARM**

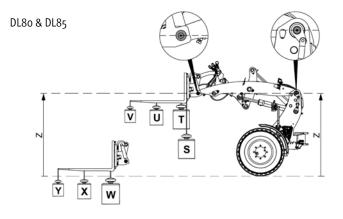
	DL8o	DL85	DL8oTL
Туре	Z-bar P-bar Telescopic		
Quick hitch type	Hydraulic locking, control by 3 <sup>rd</sup> spool		

#### **FLUID CAPACITIES**

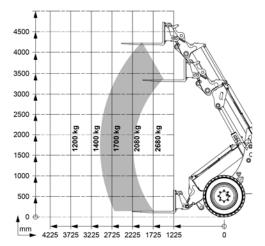
Fuel tank	8o l
Cooling system	12 l
Engine oil	11.2 l
Front axle	7.25 l
Rear axle	7.25 l
Transmission oil	1 l (2-gears: 1.5 l)
Hydraulic tank	70 l

#### **TIPPING LOADS**

	DL8o	DL85	DL8oTL	
S	3340 kg	4470 kg		
Τ	3211 kg	3851 kg	see in chart below	
U	2455 kg	2867 kg		
٧	1988 kg	2283 kg		
W	4558 kg	4853 kg		
Χ	3171 kg	3377 kg		
Υ	2348 kg	2500 kg		

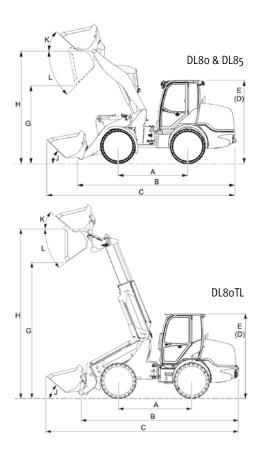


DL8oTL



#### **PERFORMANCE DATA & DIMENSIONS**

		Unit	DL8o	DL85	DL8oTL
	Steering angle	0	40	40	40
Α	Wheelbase	mm	2044	2044	2044
В	Total length – w/o attachment	mm	4165	4162	4554
C	Length with bucket	mm	5002	4993	5310
D	Max. height with cabin	mm	2553	2553	2553
E	Max. height with safety roof	mm	2523	2523	2523
G	Max. dumping height	mm	2551	1919	3400
H	Height at bucket pivot point	mm	3500	2850	4350
J	Rollback angle on the ground	mm	45	45	41
K	Rollback angle at max. lift height	mm	54	43	-
L	Max. angle for bucket emptying	mm	46	46	41
	Width on standard tires	mm	1460	1460	1460
	Turning radius with bucket	mm	3589	3589	3738
	Turning radius over the tires	mm	3190	3190	3190



#### STANDARD AND OPTIONAL EQUIPMENT

#### **Engine & powertrain**

- Air pre-cleaner (centrifugal)
- Wide fin radiator
- HST 20 km/h
- Two drive ranges (Turtle/Hare)
- 100 % electrical differential lock on both axles
- Inching pedal
- o HST 35 km/h
- O Hand throttle
- O Engine preheater (220V)

#### Cab & operator comfort

- ROPS/FOPS safety roof
- Luxury air suspended seat with safety belt, armrest and extended backrest
- Multifunctional joystick
- o ROPS/FOPS safety roof deluxe
- o ROPS/FOPS cabin
- Heating
- Air conditioned
- Rear view mirrors

#### Hydraulic

- Gear pump 78 l/min (250 bar)
- AUX double acting function on lift arm –
- Electrically switchable tandem pump 50 l/min
- AUX double acting function on lift arm (with memory function) – on arm
- O Free hydraulic return on arm
- O AUX double acting function on lift arm rear
- AUX double acting function on lift arm (with memory function) – rear
- Free hydraulic return rear

#### Lift arm

- DL8o: Z-bar kinematic
- DL85: P-bar kinematic
- DL8oTL: Telescopic arm
- Boom floating
- O Boom suspension

#### **Work tools**

- Quick coupler
- Different quick couplers (Euro, SMS, Euro/SMS, etc.)

#### Lights

- Working light on lift arm
- Traffic light
- O Working light front
- O Working light rear
- o Beacon

#### Electricity

- Battery master switch
- 12 V socket 3 pin (on lift arm, in cab, on rear)
- O Back-up alarm (acoustic)







### **ATTACHMENTS**

#### THE RIGHT ATTACHMENT FOR EVERY MACHINE!

From warehouse to recycling, construction, agriculture, landscaping or road maintenance, our selection of attachments lets you to tackle any challenges and improve your efficiency.



4 in 1 bucket



Clamp



Earth bucket



Levelling bucket



Levelling frame



Light material bucket



Manure forks



Pallet forks



Pelican bucket



Push brooms



Snow blade



Stone bucket















## **STANDARD AND OPTIONAL TIRES**

• Standard • Optional

	11.5/80-15.3 AS	15.0/55X17 AS	405/70 R18 EM01	445/45-R19.5 GSP	445/45-R19.5 Kargo	480/45x17 AS	500/45-20 AS	500/45R22.5 GSP	500/50R17 Ridemax
DL6o	•	0	-	0	0	0	0	-	0
DL65	•	0	-	0	0	0	0	-	0
DL8o	•	-	0	0	0	-	0	0	-
DL85	•	-	0	0	0	-	0	0	-
DL8oTL	•	-	0	0	0	-	0	0	-







Certain specification(s) are based on engineering calculations and are not actual measurements. Specification(s) are provided for comparison purposes only and are subject to change without notice. Specification(s) for your individual Doosan equipment will vary based on normal variations in design, manufacturing, operating conditions, and other factors. Pictures of Doosan units may show other than standard equipment.

The Doosan trademark, DOOSAN, is used under license from Doosan Corporation.